Leeds Castle ~ Butterfly Activity Book Fun & Facts

This book belongs to:

There are many butterflies and moths to be found in the grounds of Leeds Castle in the summer, especially in the Culpeper Garden and Lady Baillie Gardens. Look out for them, learn about them and enjoy the games and activities as you complete this butterfly booklet.



I Spy A Butterfly!

These butterflies can be found fluttering around the grounds of Leeds Castle. See how many you spot today.



Comma Butterfly





Green Veined White Butterfly



Red Admiral Butterfly



Painted Lady Butterfly



Hawk Moth



I Spy A Butterfly!

These butterflies can be found fluttering around the grounds of Leeds Castle. See how many you spot today.



Large Skipper



Tortoiseshell Butterfly

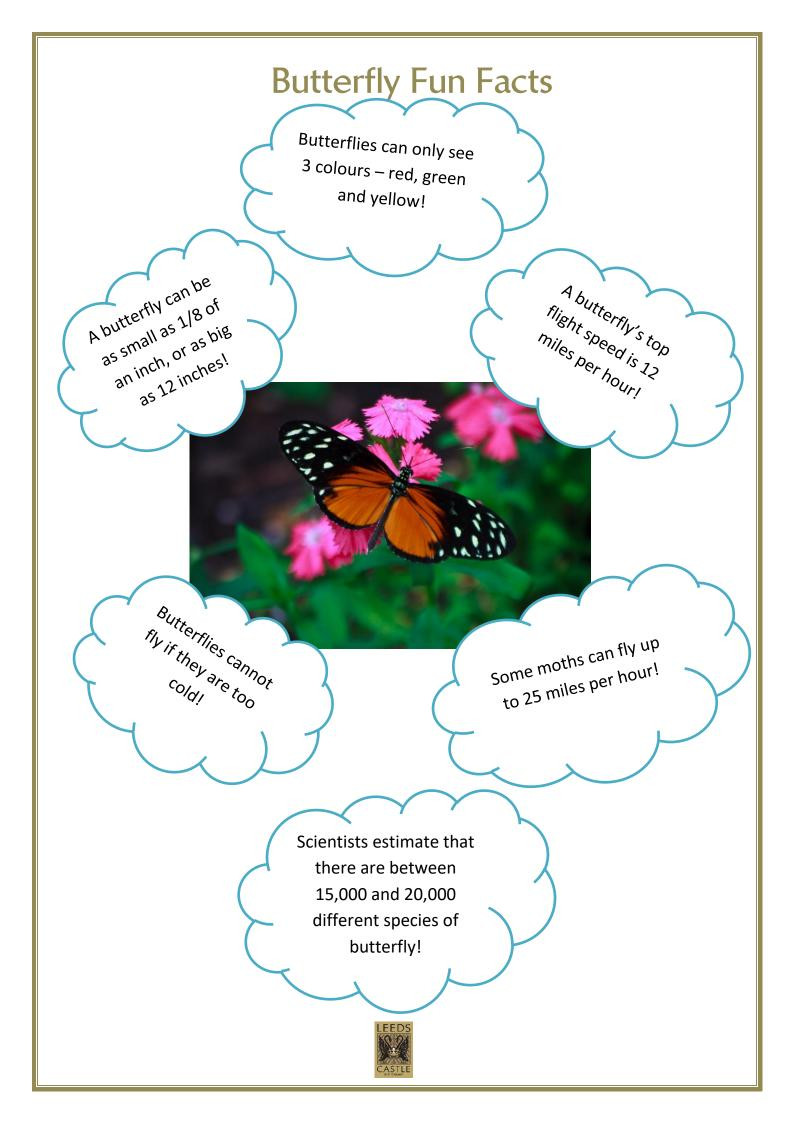


Small White Butterfly



Large White Butterfly





What can a butterfly see?

Choose a spot in the Culpeper or Lady Baillie garden, and have a look around you. Pretend you are a butterfly - you can only see the colours red, yellow and green! What can your butterfly eyes spot in these colours?

I see red...



I see yellow...



I see green...





Life Cycle of a Butterfly

Butterflies are not born as butterflies! There are four stages to go through first.

Stage 1 The Egg

A butterfly usually lays her eggs on a leaf



Stage 2 The Caterpillar

The caterpillar must eat and eat It sheds its skin 4 or 5 times and can grow 100 times its size



Stage 3 The Pupa


When the caterpillar is full grown and stops eating it becomes a Pupa, also called a chrysalis

Stage 4 Butterfly

Most butterflies only live one to two weeks. Their job is to lay eggs so that the cycle can start all over again









Complete the Peacock Butterfly


Butterflies have symetrical wings, which means their right wing is a mirror image of their left. See if you can use symmetry to complete the picture of this peacock butterfly.

If you're finding it tricky, you could use a mirror to help you – place it down the centre of the butterfly to see what the right wing should look like.





Butterfly Maze






Design Your Own Butterfly

Use this outline to design your own butterfly species. Remember to make it's wings symetrical!

My butterfly species is called:



Butterfly Crossword

Try to put these butterfly names into the grid. You have been given some letters to help start you off.

Hint: The number of letters in each word might help you!

Hint: The number of letters in each word might help you!															
			R												
													•		
			М												
									1						
Y															
COMMA															
							PEACO								
						НА	WK N	IOTH							
						SM	ALL W	/HITE							
						RE) ADN	1IRAL							



PAINTED LADY

LARGE SKIPPER

Make Your Own Butterfly Garden

If you would like to encourage butterflies to visit you at home, you could try these 5 tips for making your own butterfly garden at home:

1. Grow plants that produce a lot of nectar for butterflies to feed on, such as bluebells, marigolds, hyacinth, mint and lavender.

2. Provide butterflies with places to lay their eggs.

They like vegetable and herb plants for egg laying so the caterpillars have food available when they hatch. Try planting parsley, dill, carrot, chive or sage.




3. Plenty of sun will encourage butterflies as they can only fly when they are warm and prefer to feed in the sunshine. Find a spot in your garden that has sun from midmorning to mid-afternoon.

- 4. Let your garden grow a little wild at the edges. Caterpillars like to feed on things like nettles, thistles, mixed grasses, holly and ivy, so let some of these grow naturally or leave some grass to grow longer in the summer. If you leave food for caterpillars, you'll end up with lots of butterflies!
- 5. You can encourage butterflies to visit you even if you don't have a garden. Get some window boxes and plant things like lavender and marigolds, preferably on the sunniest side of the house!





Leeds Castle ~ Butterfly Activity Book Fun & Facts



Colour Me In

